CCSE Advising Scheduling an Appointment

NL C M E CIENCE C M E GAME

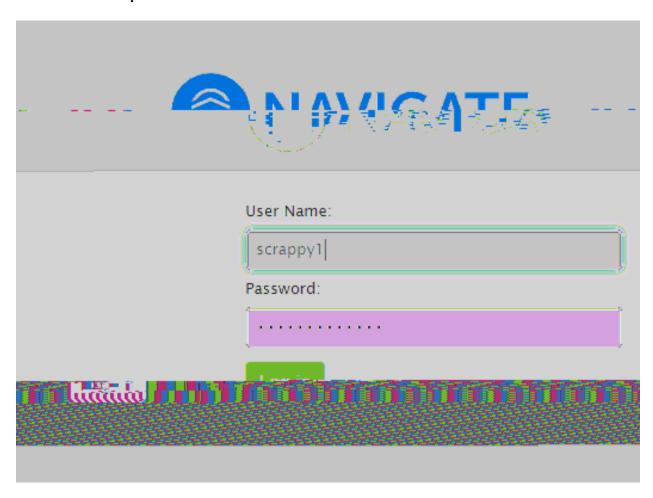
DE IGN DE EL MEN DA A CIENCE

ANAL IC INF MA I N ECHN L G AND

F A E ENGINEE ING DEN

Step 1

Log in to <u>EAB Navigate</u> with your NetID and password. You can also get to this link on Owl Express under the 'Student Services' menu.



TAKE ME TO EAB!

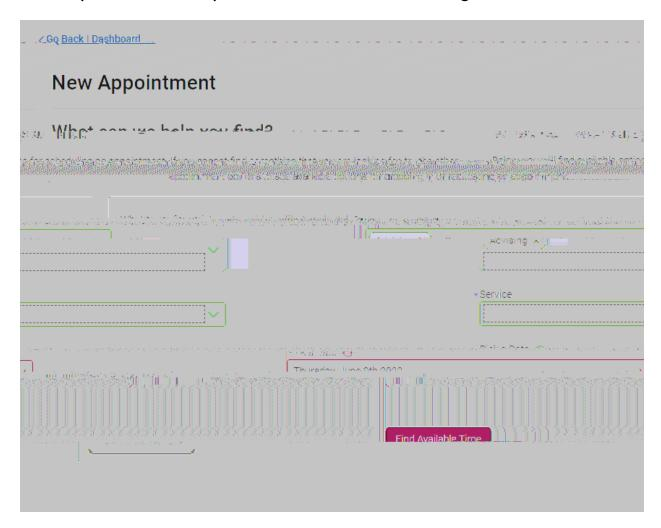
Step 2

Click on the blue 'Schedule an appointment!" button on the right hand side of the screen.

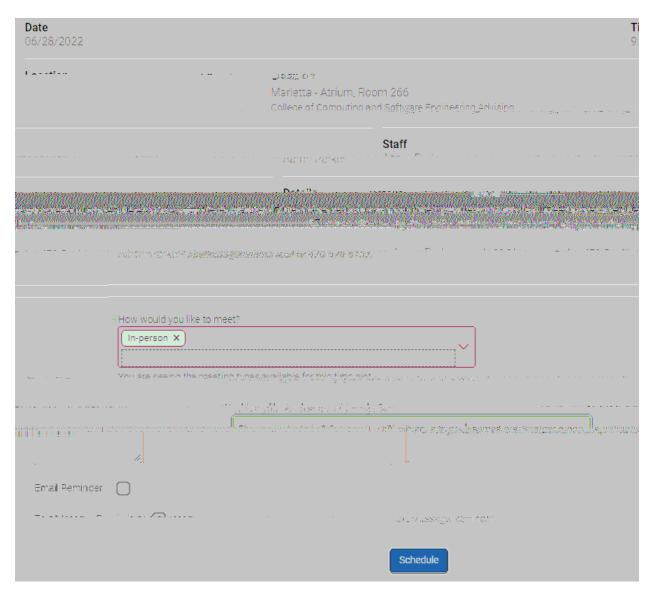


Step 3

Click/tap on the first drop-down box and select 'Advising'.



details message that the advisor has put for important instructions, and leave a comment or 10 about what you would like us to know in preparation of your advising appointment (e.g. areas of concern, pronouns, registration issues, a hold, etc).



Step 8

Make sure you select 'Email Reminder', ESPECIALLY if you are scheduling an appointment a couple weeks in advance. Click the blue 'Schedule' button, and then all you need to do is attend your appointment!

We look forward to talking with you!

Need help now? Email us at ccseadvising@kennesaw.edu

If you are NOT a CGDD, CS, DSA, IT, or SWE major/minor, then find your assigned advisor at https://advising.kennesaw.edu/who.phpr

We look forward to talking with you!